

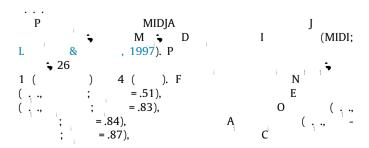



:// . . /10.1016/. .2015.07.006 0092-6566/©




## 2. Method



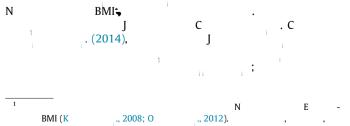














## Table 1

	i i			В					
				Μ			F		
	D	BMI		D	BMI		D	BMI	
A	54.23 (14.05)	.19*	.24*	55.34 (13.98)	.03	.12	53.36 (14.08)	.36*	.38
<b>(</b> )	56%	.36*	.66						
E	4.66 (2.02)	.00	.09	5.13 (2.21)	.01	.04	4.30 (1.77)	.18	.16
BMI $(1)^{2}$	22.60 (2.95)		.85	23.79 (2.86)		.89	21.67 (2.67)		.86
( )	76.20 (9.82)	.85		83.48 (8.20)	.89		70.50 (6.73)	.86	
N	2.13 (.58)	.08	.04	2.19 (.57)	.01	.04	2.08 (.58)	.23	.22
E	2.46 (.66)	.09	.05	2.44 (.65)	.17*	.16	2.48 (.67)	.05	.02
0	2.22 (.58)	.04	.04	2.28 (.57)	.05	.06	2.17 (.58)	.05	.02
A	2.69 (.63)	.06	.06	2.69 (.62)	.11	.08	2.69 (.64)	.04	.06
C	2.65 (.55)	.02	.04	2.68 (.58)	.03	.02	2.63 (.52)	.01	.05
. = 380; = 167	= 213	• . M	( D				. E		• 1(
//	) 8(	); 4 =	( D	. BMI =			· L	L.	• 1(

Table 2.38





## References

- A , G., M , . . , A., , I., & B , . . (2013). P : C , , 398, 408. :// . . . /10.1002/ .1902.
- . 1902. B. H., B. , M. A., B., B., J. C., C., P. ., & ., I. C. (2006). NEO b, 222, 236. :// . . /10.1016/. . .2004.12.002. B. P., F. K., D. P., C. , M., & K. , I. (2009). C , B. P., F С
- ? F 0015212. ? F //10.1037/
- 0015212. , D., E., M., A , M., & , J. (2013). O , : , 146 165. ://
- /10.1080/17437199.2012.706987 . . . /10.1080/1/43/199.2012./0698/. , H. ., K , M. L., H , .E., & D , A. L. (2014). A , - . . D , 030373. F

- 10.1037/ 0030373.
  0030373.

  H
  , M
  , M
  , M., G

  1
  , 153 162.
  ;//
  ...
  ...
  ...

  H
  , M. M., A
  , A
  ...
  ...
  ...
  ...
  ...

  H
  , ...
  ...
  ...
  ...
  ...
  ...
  ...
  ...
  ...
  ...

  H
  , ...
  ...
  ...
  ...
  ...
  ...
  ...
  ...
  ...
  ...
  ...
  ...
  ...
  ...
  ...
  ...
  ...
  ...
  ...
  ...
  ...
  ...
  ...
  ...
  ...
  ...
  ...
  ...
  ...
  ...
  ...
  ...
  ...
  ...
  ...
  ...
  ...
  ...
  ...
  ...
  ...
  ...
  ...
  ...
  ...
  ...
  ...
  ...
  ...
  ...
  ...
  ...
  ...
  ...
  ...
  ...
  ...
  ...
  ...
  ...
  ...
  ...
  ...
  ...
  ...
  ...
  ...
  ...

- $\begin{array}{c} (2013), A \\ & ; A \\ & ; 315 323, & ; // & . & , 10.1111/ & .12007, \\ K & ; M, K \\ & ; (2008), P \\ & M \\ C \\ & ; M \\ & C \\ & ; M \\ & C \\ & ; M \\ & ; C, \& \\ & ; M, (2014), D \\ & ; D \\$

- , 0, 154 169. :// M , 0 , 154 169. L , P., M , J. J., L. & M. (2015). A -, 91 111. :// . . /10.1002/ .1949. M , C. A. & H , P. C. L. (2011). B -F , A
- 2-
- , (2014). Р
- M, , , M N, , G., J, , , C, , L. C., , J. M., & D, I. J. (2013).
- , , 353 360. :// . . /10.1037/ 0025537. OECD (2013). ଟ л

- , A., , A. , M C , . ., D , B., F , L., , D., . (2009). F ;